Task-based Learning for 'International Awareness' Matthew Walsh

Momoyama Gakuin High School, Ikeda High School Attached to Osaka Kyoiku University

ETJ's Annual Kansai ELT Expo Sunday October 22nd 2006, Seifu High School, Osaka Japan

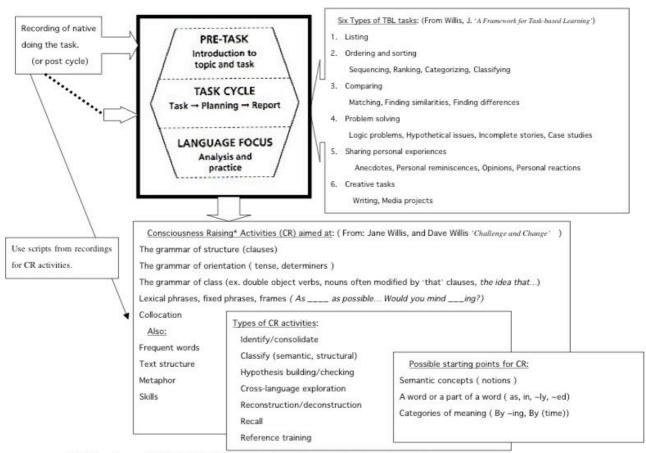
Summary:

2006 is the second year of UNESCO's 'Decade of Education for Sustainable Development' (2005-15). Teaching materials developed by aid organizations or NGOs can be easily adapted to 'Task-based Learning' for the foreign language classroom and used in a 'International Awareness', or 'Global Studies' course offered by the English department of a high school or university. This 45-minute workshop will present some simple tasks and show how the instructor can go on to create their own.

What is Task-based Learning (TBL)?

It is post (anti) PPP framework of procedures for a language lesson developed by authors/researchers in the area of TEFL/TESL. Characteristics follow, and a more detailed description can be found in figure 1 below.

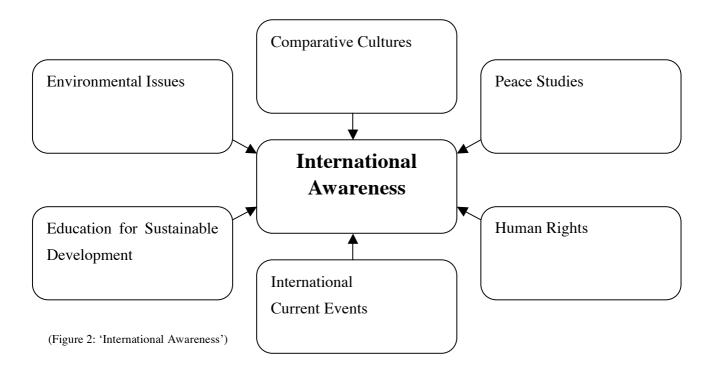
- 1) Language is not specified for the initial **task**. It consists of *free production*. Learners are allowed and encouraged to achieve their meaning by hook or by crook, on the fly and are not corrected if they make a mistake. Fluency is the goal.
- 2) Distinct from the task, learners are given time to prepare the **report** phase, and accuracy becomes more of a goal.
- 2) Any language focus (grammar, etc.) happens after the task and report stages.
- 3) The target of the language focus activity is not expected to be mastered immediately, but rather simply noticed.



* A 'Consciousness Raising Activity' is the same thing as 'Focus on Form'. In other words, a grammar exercise.

(Figure 1: A framework for Task-based Learning.)

What is 'International Awareness'?



As can be seen from the figure 2 above, 'International Awareness' can denote a great many things. In schools in Japan, it can be the realm of both the social studies department and the English department, the former typically aiming at environmental issues, or on a broader scale, an understanding of the sorts of issues the United Nations deals with, and the latter quite often focusing on cross-cultural themes from more of an individual's point of view. Cross-cultural themes can be found within many popular ELT textbooks and more recently books like '*J-Talk*', are devoted solely to such a focus. As teachers of English, we are sometimes asked to instruct a course with a title such as 'International Awareness' and, in addition to the cross-cultural themes we are used to dealing with, there exists a recent trend in education that can lend itself to our purposes.

What is 'Education for Development' (開発教育)?

NGO volunteer groups and ODA organizations have popularized the use of participatory workshops to raise an awareness of the sorts of global issues they deal with. They often give seminars aimed at teachers (more often from the social studies department), with the hope that the teachers will then adopt the procedures at their school. The term 'Education for Development' (開発教育) is used to describe these types of classes and activities. Often an NGO will offer conveniently prepared teaching materials

at an ever-so-slightly high price, and buying these can serve as a way of donating to them, but the procedures themselves often can be traced to a few key publications and authors. As we will see the procedures are incredibly similar to the *task cycle* (see fig. 1) of TBL. By adding a language focus and choosing tasks that are do-able in a foreign language, we can adapt many of the materials found in these publications to our purposes. After we have done this a few times, I'd venture to say that we could start making our own tasks around any issue or topic we deemed within the realm of 'International Awareness'.

Books and authors:

'Participatory Workshops' by Robert Chambers has a plethora of advice for creating the 'workshop' feel as well as specific ideas for organizing group-work, fun games and the like. There is also a version of this book translated into Japanese.

Graham Pike & David Selby's book 'Global Teacher, Global Learner' as well as the newer 'In the Global Classroom' series consist of an assemblage of classroom procedures developed by teachers involved in teacher-training projects such as the World Studies Teacher Training Project funded by large NGOs such as OXFAM. Some of the themes in the books are rather abstract but one in particular; 'interconnectedness' hit the mark in the classroom tasks at the end of this paper. Selby is considered core in this field of education.

Although in Japanese, '新しい開発教育のすすめ方' (古今書院) has many out-of-box tasks that can be used right way. Some of the ones described at the end of this paper are from this book.

Also, searches on the Internet can easily locate many downloadable ready-made teaching materials from government ODA organizations such as JICA, or large NGOs such as Christian Aid, MSF (Doctors Without Borders) or Amnesty International.

Making your own materials:

It becomes very easy for the instructor to self-create materials after having done a few of these classes. All one needs is a topic, and something in mind for the **task** to *list*, *sort*, *order*, *compare*, *or create* as Willis suggests above (figure 1).

The **report** stage can be something as simple as asking learners to present their impressions, something familiar to most Japanese learners.

The language focus stage however demands some preparation, but this again could be something as simple as a fill-in-the-blanks from a recording of proficient speakers doing the task, blanks selected to highlight a certain language feature.

Once made, lessons can be used again and again, so it's worth the small effort!

The Tasks:

1) 'Webbing': the interconnectedness of world problems.

Procedures:

- A) Pass out the list of vocabulary words with Japanese equivalents. Have students pronounce them with you.
- B) Demonstrate 'webbing' by connecting 4 problems on the board. (See the sheet below) As you connect the problems, talk as if you were 2 people encouraging the student to notice the language you use. Repeat the following phrases many times as you demonstrate. This models them doing the task. However, if you write the phrases out on the board, you run into the danger of having the students merely parroting the dialogue as they do the task, which wouldn't be TBL so much.

Do you think (~) is related to (~)

Yes/ I agree. / I don't think so. / Not really.

Let's connect them.

O.K., Next. It's your turn.

- C) Pass out the sheet with the problems in boxes, scissors, glue, and construction paper. Let the students do the task in groups.
- D) After they have finished have each group display their finished web and make a presentation about their impression of the activity and the web they made. Give them time to prepare for the presentation. With classes at a lower level you may want to use the sheet below to give them an easy to follow framework, but it would probably be more interesting if you let them do it without giving them the sheet.
- E) An example of the final grammar focus for this activity is on the bottom of the sheet with the framework for the presentation. However, since we did not use a recording of natives doing the task to introduce the task, it's different from what was suggested in fig. 1

List of problems facing the world (for webbing activity)

Poverty 貧困 Child labor 児童労働 Illiteracy 非識字 Population growth 人口增加 Deforestation 森林伐採 Desertification 砂漠化 Food shortages 食糧問題 Environmental destruction 環境破壊 Loss of biodiversity 生物希少種減少 Economic inequality 経済格差 Oppression 被抑圧感 Terrorism テロ Conflict 紛争 Refugees 難民 Migration 人の移動 Illegal immigration 不法入国 Consumption of energy resources エネルギの資源の消費 Discrimination 差別・偏見 Human rights violations 人権傷害 Political and cultural oppression 政治·文化的抑圧 Mass consumption 大量消費 Pursuit of comfort and convenience 快適性・利便性追求 Unfair trading 不公正な貿易 Human trafficking 人身売買 HIV/Aids HIV/エイズ

(for demonstration of webbing activity)

Population growth

Consumption of energy resources

Mass consumption

Environmental destruction

Problems facing the world (webbing activity) II Small Presentation

1) Translate the	tollowing	words	mto	Japanese:	
ha					

cause: however:

2) Make a small presentation like this:

I think the most important problem facing the world is (a) because (a) causes [(b),

However, [(e), (f), and (g)] cause (a) so we must solve those problems in order to

Problems facing the world: Small Presentation 9/3-9/5



Student/Class number_

日本語でもこの二つは似ている。どう訳しますか? 下の例を見て考えましょう。

a) Many people in the world are oppressed. That's why there is terrorism. b) There is terrorism because there are many people in the world that are op

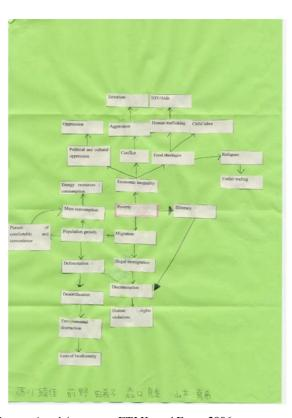
- c) There are many conflicts in Africa. That's why there are so many refugees.
- d) There are many refugees in Africa because there are conflicts in many countries.

日本語訳

Because

That's why:

この二つについて、なにか使い分けのルールを考えられますか?



2) Ranking the 'core-ness' of the world problems.

Procedures

- A) Explain that the purpose of the task is to find out which problems are <u>core</u>. Use all the alternative words you can think of like *central*, *main*, *big*, etc, to make sure to get this point across. They will also need the vocabulary sheet from the fist activity (above).
- B) Write the 4 problems on the back of the sheet (see below, 'A') on the board and direct the students to the back of the sheet. Demonstrate the task (A) by asking the class 'Does (~) cause (~)?' for each problem and take a vote to determine whether an arrow should be drawn or not.
- C) After all the arrows are drawn, add them up and come up with a score for each problem. For example 'poverty' was probably seen to have cause all 3 of the other problems so it would get a 3, where 'child labor' probably only got a 1 (causing poverty).
- D) On the board, list the ranking of the problems. It probably looks something like this:

3	Poverty
2	Conflict
2	Refugees
1	Child labor

- E) Explain that by 'core-ness', it is meant that the problems at the top of the list cause the problems at the bottom. In order to defeat the problems at the bottom, we first must deal with those at the top. An interesting thing to point out would be that making a law against 'child labor' is meaningless without also combating the 'poverty' that causes it.
- F) Go through the 'Task Cycle' (see fig. 1), i.e. have groups do the task, prepare, and then give a presentation.
- G) If you have a recording of natives doing the task, use it for a language focus activity.

 An easy example is provided in C of the sheet (below).


Note: With time constraints, it may be difficult for all groups to complete the task in its entirety.

(Materials from 2: "Ranking the 'core-ness' of the world problems.")

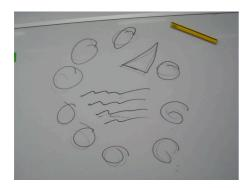
Group activity: Which problem	s are most 'core'?	Name:
*Use arrows! —— Mass consumption	Poverty	Unfair trading
Illiteracy		Food shortages
Conflict		Human rights violations
Terrorism		Economic inequality
HIV/Aids		Oppression
Environmental destruction	Refugees	Child labor
Webbing Activity 2: Core problems		
(A) Listen to Mr. Walsh and draw the connections.		
Child labor Conflict Poverty		
Refugees	(C) Fill in the blanks from t	
(B) In your group, find the connections. Take turns asking questions. Use only English.	a) OK, child labor. Do you think child b) Yes, I think it is. a) You (labor is () to poverty? work that () that people are ().
According to your group, what were the 6 most 'core' problems?	S .	refugees. Is child labor connected to refugees? ligees?
**Institute of the second of t	Group attivity Which produces are most vase?	
	HIV-Moto Communication Contractors Contractors Contractors Contractors Contractors	

3) 'The Ring of Poverty.'

For sake of brevity, please allow me to show how this task works though pictures. The materials will follow.



The instructor demonstrates the idea of 'a vicious circle' of social problems, creating a loop. The text in the middle is a model of what the student's demonstrations will look like.



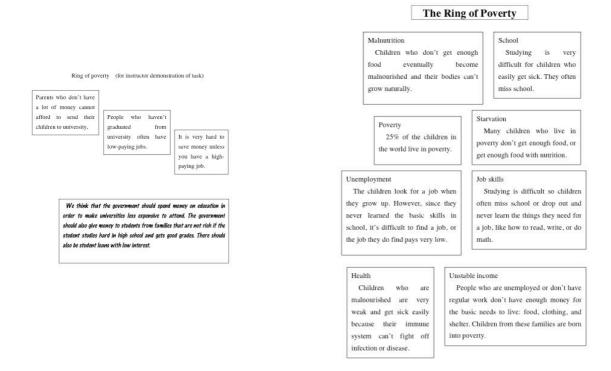
The instructor illustrates that the task is to arrange the cards (below) in the correct order and then come up with a solution to 'break the chain' in a specific spot.



Students complete the task-cycle, giving their presentations at the end.

The language focus for this activity could be from the instructor's original presentation, or the student's texts.

(Materials from 3 "The Ring of Poverty")



Thank you very much for coming to see my presentation. I would be happy to send you any of the files from these lessons if you contact me by email at:

mattandyukari@hotmail.com

I'd also be honored if you took a look at my website at:

http://www.geocities.jp/walsh_sensei/index.html

which is easier to find by googling 'walsh EFL'.